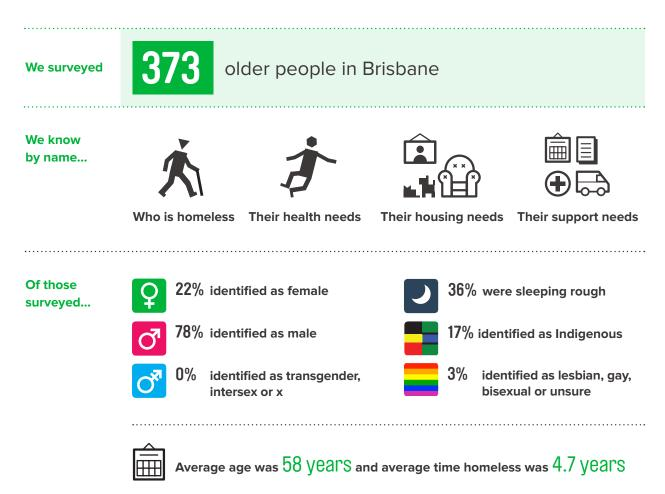


Ending homelessness in Brisbane one person, one family at a time

Campaign Outcomes 2014 – 2017

**500 Lives 500 Homes** is a community-wide collaborative effort to break the cycle of homelessness for families, young people and adults in Brisbane. The campaign began with a community-wide Registry Fortnight in March-April 2014, where we undertook to know each person who was homeless by name and survey their individual health, housing and support needs.

## Findings and Outcomes for Older People



500lives500homes.org.au | micahprojects.org.au Ph 07 3029 7000 info@micahprojects.org.au



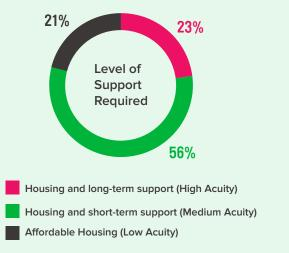
# .....

The following data was collected during the 500 Lives 500 Homes campaign conducted from March 2014 – March 2017.

The data is based on 373 individuals aged 50 and over surveyed using the Vulnerability Index–Service Prioritisation Decision Assistance Tool (VI-SPDAT).

### Prioritising and Matching

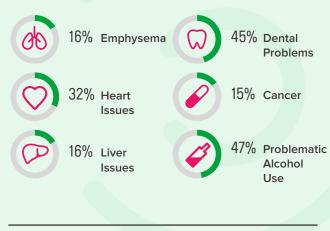
The VI-SPDAT enables needs to be determined using an acuity scale, which in turn enables us to appropriately triage for services that match those needs.

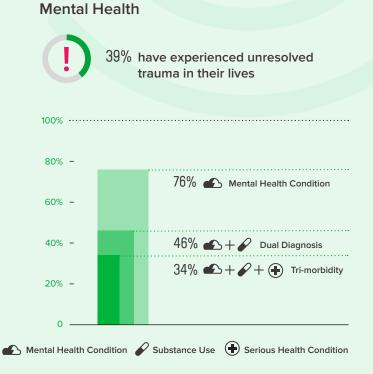


## Health Needs Snapshot

Serious and often co-occurring health conditions add to daily challenges faced by individuals experiencing homelessness.







Self-reported Emergency Services Usage

by 373 Individuals

534	Hospitalisations
679	Ambulance Transports
983	Presentations at Accident and Emergency
1,902	Interactions with Police





**Health** \$4,762,102

**Criminal justice** \$462,186

Emergency Service Figures based on six-month snapshots collected during the 500 lives 500 homes Campaign (2014-2017). Costs for inpatient hospitalisation and A&E visit derived from the efficient pricing approach introduced with the National Health Reform Act 2011 (Cth), as implemented by the (Queensland) Department of Health (2013) for the 2013-2014 financial year. Cost for ambulance transport taken from gross actual costs per incident reported in Department of Community Safety 2012/2013 Annual Report.

## Disability



22% Acquired Brain Injury



19% Learning or Developmental Disability

×.

31% Limited Mobility

## Institutional History



19% Out-of-home Care as a child



60% Watchhouse



36% Prison

## Inclusion and Community Support



53% No Meaningful Daily Activity



23% Harm to Self or Others



22% Unresolved Legal Issues



### 11.5% Veterans

More than ten times the proportion of veterans across the general population. Veterans represent less than 1% of the 2016 estimated resident population of the Brisbane Local Government Area, yet comprise 11.5% of this population group.

## Housing Affordability



37% Cannot meet weekly expenses



49% Receiving Disability Support Pension \$404.15/week

### One-bedroom unit in Brisbane



## \$360/week

.....

89% of Disability Support Pension

### One-bedroom unit in cheapest suburb



\$180/week

45% of Disability Support Pension

.....

### **Public housing**



## \$101/week

25% of Disability Support Pension

#### Sources

Australian Government Department of Veterans' Affairs. (2016). Veteran Profile by LGA – September 2016. Available at https:// www.dva.gov.au/sites/default/files/files/publications/datastatistical/ LGAprofile/LGAs\_Sep16.pdf [Accessed 13 April 2017]

Department of Human Services. (2017). *Centrelink Payments and Services*. Available at www.humanservices.gov.au [Accessed 11 April 2017]

Parsell, C., Petersen, M., Moutou, O., Culhane, E, and A. Dick. (2015). *Brisbane Common Ground Evaluation: Final Report*. Institute for Social Science Research: St Lucia.

Queensland Government Statistician's Office. (2016). *Estimated* resident population by local government area (LGA), Queensland, 2006 to 2016p. Available at http://www.qgso.qld.gov.au/products/ tables/erp-lga-qld/index.php [Accessed 13 April 2017]

Residential Tenancies Authority. (2017). *Median rents quarterly data*. Available at www.rta.qld.gov.au [Accessed 11 April 2017]



## individuals and families

permanently housed through the 500 Lives 500 Homes campaign (2014 - 2017)

Within seven weeks of initial contact Patricia was offered permanent housing in a Department of Housing seniors unit. "It's as good as winning the lottery. I've got it as long as I need it. I couldn't be any happier," Patricia.

Photography: Craig Holmes.

## Homelessness is solvable

We must connect people experiencing homelessness with long-term housing as quickly as possible and with no preconditions. Known as Housing First, this approach has propelled campaign successes and forms the basis of a community-driven action plan to eliminate homelessness in the city of Brisbane. (See Housing First: A roadmap for ending homelessness in Brisbane at micahprojects.org.au/resources/publications)

**PLUS** 



Access to suitable and permanent housing



Support matched to personal circumstances

### Ending Homelessness...

<b>1.</b> Preventing first time or episodic homelessness	2. Responding to crises as they occ in the shortest possible time	<b>3.</b> Sustaining tenancies
by using 5 strategies		
1.2.Know who's there and what they needImplement entry system	coordinated Line up supply	4. 5. Keep people housed
across the full life course.		
Antenatal Infancy and Parenting	Childhood Youth	Adulthood Old Age

### For more information on how you can be a part of Brisbane's Housing First journey, contact Micah Projects: karyn.walsh@micahprojects.org.au

Document Author: Janelle Kwong; Contributing Author: Ross Westoby, Innovation, Performance and Evaluation Unit, Micah Projects

Citation Reference: Micah Projects. (2017). 500 Lives 500 Homes Findings and Outcomes for Older People, Brisbane, Queensland

