

Ending homelessness in Brisbane one person, one family at a time

500 Lives 500 Homes - a coalition of government and non-government agencies supported by the Queensland Government's Home for Good initiative and Brisbane City Council







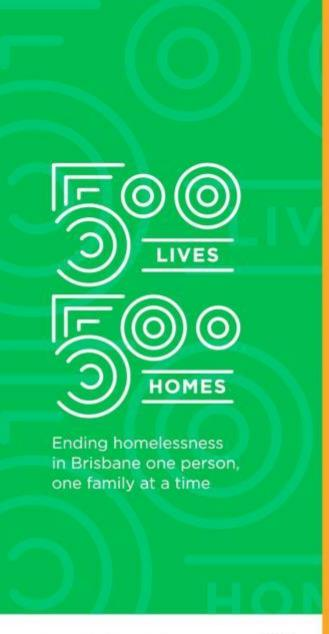












Supported by the Queensland Government's home for good initiative.



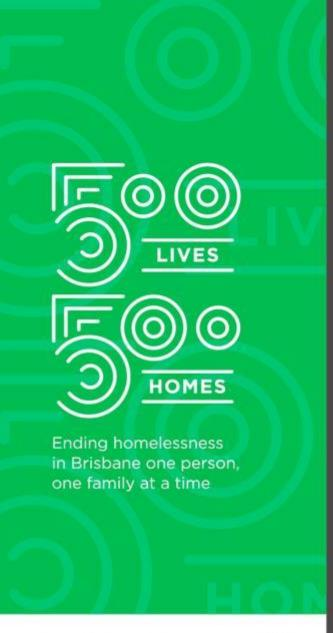



- Anglicare SQ, Homelessness Services for Women and Children
- Australian Red Cross O Big Issue Brisbane Youth Service Centacare
 - CheckUP Churches of Christ Care Housing Services
 - Common Ground Queensland
 Footprints in Brisbane
 - Greater Metro South Brisbane Medicare Local
- Homeless Health Outreach Team, Queensland Health

Coalition to

End Homelessness in Brisbane

- Institute for Urban Indigenous Health
 Kyabra Community Association
 - Local Government Association of Queensland •
 - Mater Health Services
 Micah Projects
 - New Farm Neighbourhood Centre
 Nextt
 Ozcare
- Queensland Council of Social Services
 - Queensland Department of Housing and Public Works •
 - · Queensland Injectors' Health Network ·
 - Queensland Police Service
 - Queensland Public Interest Law Clearing House
 - Salvation Army Services Collaborating for Young People •
 - Silky Oaks St Vincent De Paul Society
 - Supported Accommodation Providers Association Inc
 - Tzu Chi Foundation Wesley Mission Brisbane
 - Youth Emergency Services





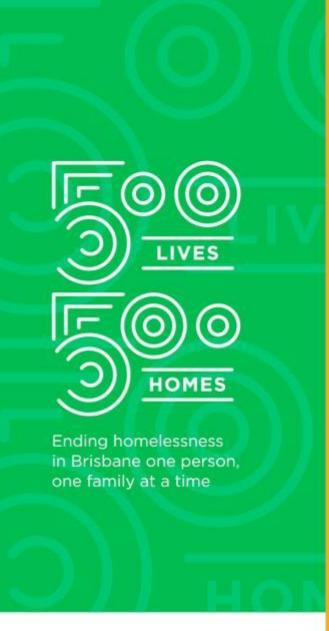




- 4 walls O Ark Christian Church •
- Carina Youth Agency
 Carinity Youth Orana
 Chisholm
 - Clare Homes Uniting Church
- Gareema Domestic and Family Violence Refuge

500 Lives 500 Homes Supporters

- Gateway Community Group Inala Community House -
- resettlement program Inala Family Accommodation and Support Service
 - Inala indigenous Health
 Indigenous Youth Health Service
 - Jabiru
 Mary and Martha's
 - North-East Community Support Group Inc •
- Save the Children Fund Sherwood Neighbourhood Centre
 - Southside Community Centre St Bartholomew's Youth
- Accommodation St Vinnie's Inala family support
 - The Lodge Youth Support Service
- Wesley Mission Brisbane Emergency relief O Windana
 - Winnam Housing Zillmere Family Accommodation Program ●





- Common Ground Queensland
 - Department of Housing and Public Works
 Foodbank
 - Footprints in Brisbane

500 Lives 500 Homes Contributors

- McDonalds- Bracken Ridge
 - New Farm Neighbourhood Centre
- Plus Dry Cleaners Residential Tenancies Authority -
 - Salvation Army
 - Services Collaborating for Young People
 Signal Flare
 - St Vincent de Paul (laptops for data entry)
 - Streetsmart Warburton Butcher •







Community Forum Major Sponsors Ozcare

Kyabra Community Association

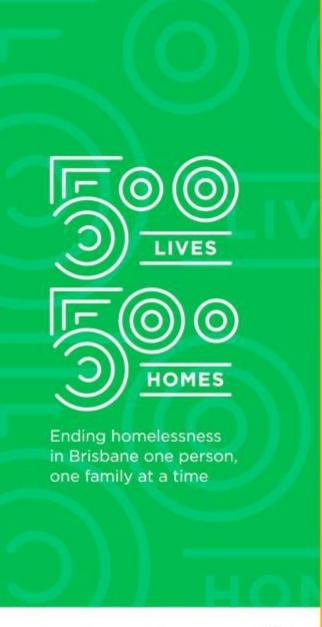
Mater Health Services

Micah Projects

QCOSS







Supporting people to move into housing

Promote Property







500 Lives 500 Homes thanks the supporters who provided access to surveys on their premises.

- 139 Club
- Aspley Care
- Bahloo young women's
- Born Free
- Bowman Johnson
- Elly Bennett
- Elorac Place
- Hillsong
- Inala Community Hub
- Jane Arnold Hostel
- Joyce Wilding
- Lutheran Care
- Mt Gravatt Neighbourhood centre
- Musgrave Park Hostel

- New Hope Teen Challenge
- Nundah Community Centre
- Open Doors
- Skate Board Factory
- South Side Education
- St Peters Anglican Church
- Uniting Church Indooroopilly
- Village Avenue Community Church
- Wesley Mission Brisbane
- West End Community House
- Young Parents Program
- Yumba
- And participating caravan parks across
 Brisbane







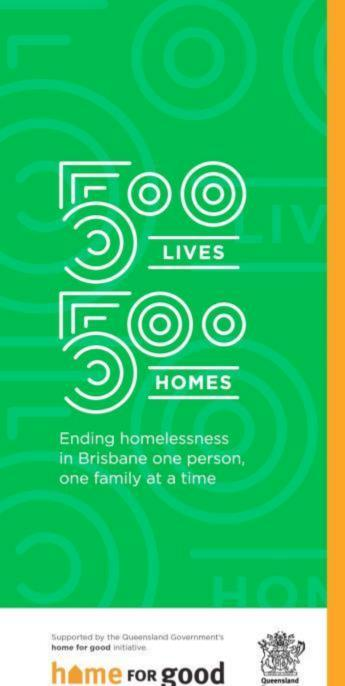
500 Lives 500 Homes thanks Supported Accommodation Providers and Boarding House Managers

- 10 Norfolk Road, South Brisbane
- 300 Richmond Road
- Arran
- Ashgrove Avenue
- Ashgrove Boarding House
- Avon
- Avondale
- Clayfield House
- Cliveden
- Coorparoo Supported Lifestyle
- Edgewater
- Franklin Court
- Greenmeadow Court
- Herston Lodge

- Irish Inn
- Kyah House
- Montray Villa Hostel
- Murray Lodge
- Pinjarra Lodge
- Quiet and Cosy
- Sussex Street
- Sweetman Street Boarding House
- Victoria Gardens
- Warren St (Pandora Hotel)
- Westminister
- Willow House
- Wilston Court







500 Lives 500 Homes

- 150+ locations across
 Brisbane
- 140+ Volunteers
- 32 Partners
- 49 Community based organisations
- 40 Boarding houses, hostels and caravan parks
- International supporter -Community Solutions





500 Lives 500 Homes Partners at the CEOs Meeting



Queensland government's **Home For Good** Initiative launch of 500 Lives
500 Homes Registry Fortnight.
From top: David O'Toole, Kyabra
Community Association; Linda
Kaufman from 100K Homes, USA and
Minister Tim Mander; Linda Kaufman
training representatives from 61
organisations.
































A few of our wonderful 500 Lives 500 Homes volunteers.



Database

S My Apps	Australia F-SPDAT		Australia Value	rability lides	Australia VI-SPE	AT	New App				
Home Dien	E4 Interviewes	(E)	Organizations	CG Documents	Regional Healthcare Pro.	‡‡ Placements	liseds.	9 Users	Prior Living Responses	Point in Time	New Tal
	Interview DRTS & CHARTS										
Region Nam	Make a Selection	v									
1. Interviewer's No	me:										
2. Agen	icy:			Team, staff or voluntee	NT.	V					
3. Date (MM/DD/YY)	(Y) 03-20-2014			4. Tim	e		5. Location:				
	Head of Househo	old T									
6. Primary langua	ge: English										
7. First No	me:			8. Last Nam	éc .						
9. Nickna	me;										
10. Centrel	ink:										
11, HOH1 Inco	me:		v	If work, specif	is:						
13. Date of b (MM/DG/YY)				14. Consented Participat		[♥] Co	nsented to photo:				
	Head of Househo	old 2 (when appli)	cable)								
15. Primary langua	ige:										
16. First Na	me:			17. Last Nam	40						
18. Nickne	met										
19. Centrell	inkt										
20, 100H2 Inco	me		101	If work, specif	4						







The Vulnerability Index – Service Prioritisation Decision Assistance Tool (VI-SPDAT)

- Merges the Vulnerability Index with the SPDAT prescreen tool
- Assess the needs of individuals and families experiencing homelessness
- Identifies which individuals and families are of highest priority
- Has been tested and proven to be both:
 - valid (the tool measures what it claims to measure)
 - reliable (the results of the assessment are consistent)





The Individuals Service Prioritisation Decision Assistance Tool – **SPDAT**

- Respondents with scores of 0-4 who are homeless exit homelessness on their own
- Respondents with scores of 5-9 need brief and shallow support
- Respondents with scores of 10 or more need permanent assistance with housing and support services
- We can determine who is who



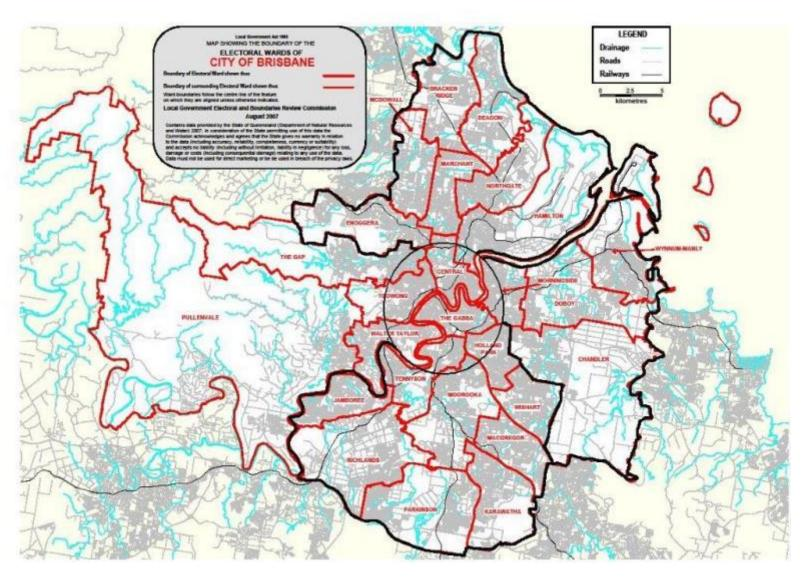


The Families Service Prioritisation Decision Assistance Tool – **SPDAT**

- Respondents with scores of 0-5 who are homeless exit homelessness on their own
- Respondents with scores of 6-11 need brief and shallow support
- Respondents with scores of 12 or more need permanent assistance with housing and support services
- We can determine who is who



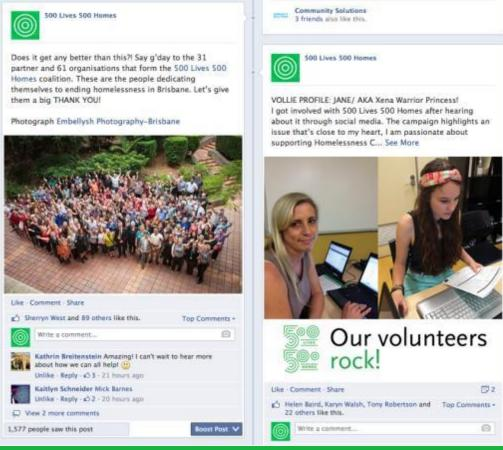
Geographic Reach



Community support

- 140+ Volunteers
- Outreach shifts spanned from 4am to 8pm
- Outreach to boarding houses, caravans and supported accommodation
- Data entry and filing of 1182 surveys
- Social media campaign





Snapshots of posts from the 500 Lives 500 Homes Facebook page.





Following

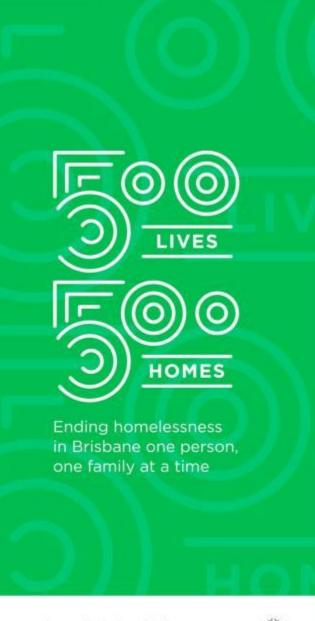


Some of the hundreds of tweets under #500lives

Survey feedback

 Homelessness – rough sleeping and temporary accommodation, boarding houses, motels and caravan parks (961 people) will be presented below

 People in supported accommodation (221 people) will be presented separately

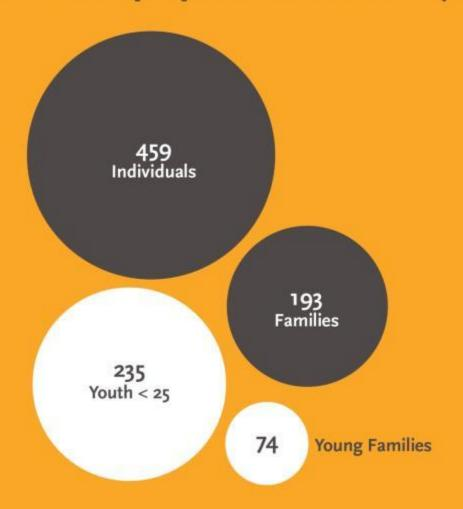


Supported by the Queensland Government's home for good initiative.





500 Lives 500 Homes homeless population surveyed



Children and Families

- 267 families surveyed
- 537 children in families
- Average age of heads of household was 32.5 years
- Average age of the children was 7 years
- Youngest child was 1 month old

Age range	# of children (n=537)
Babies – 2yrs	135 (25%)
3yrs – 5 yrs	109 (20%)
6yrs – 12 yrs	185 (34%)
13yrs – 17 yrs	108 (20%)

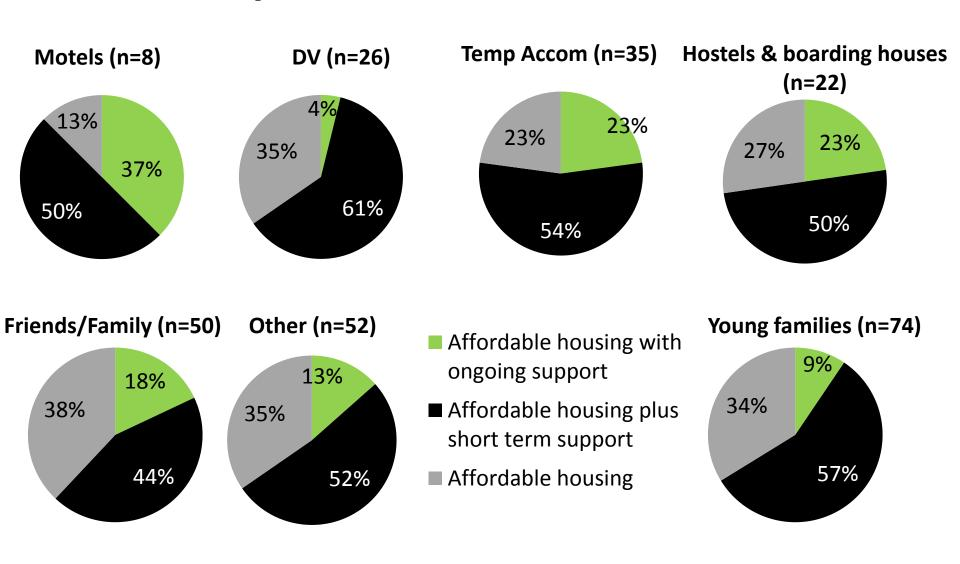
Children and Families

Where people sleep most frequently	Number surveyed
Young families	74
Families	193
TOTAL	267

Overall acuity (n=267)

- 40 (15%) require affordable housing with ongoing support
- 141 (53%) require affordable housing with short term support
- 86 (32%) require access to affordable housing

Acuity – Families



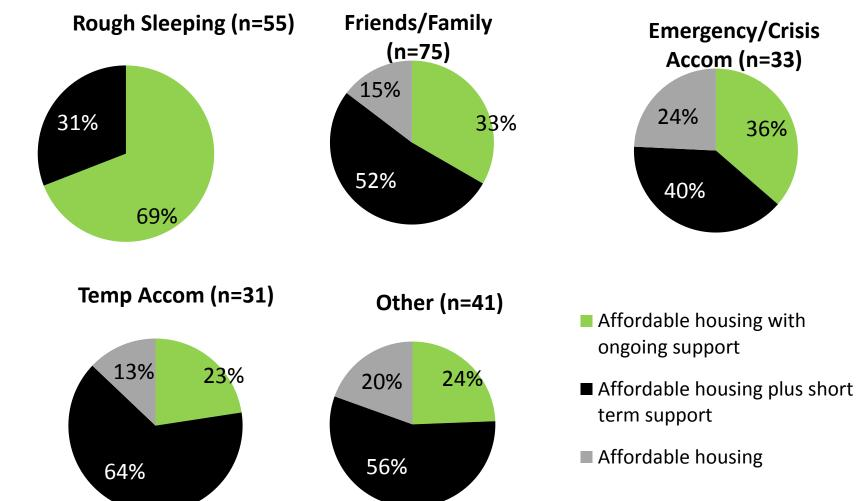
Youth < 25yrs

Where people sleep most frequently	Number surveyed
Rough sleeping	55
Friends/family	75
Emergency/crisis accommodation	33
Temporary accommodation	31
Other	41
TOTAL	235

Overall acuity (n=235)

- 92 (39%) require affordable housing with ongoing support
- 112 (48%) require affordable housing with short term support
- 31 (13%) require access to affordable housing

Acuity – Youth < 25yrs



36%

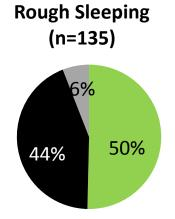
Individuals

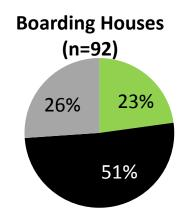
Where people sleep most frequently	Number surveyed
Rough sleeping	135
Boarding houses	92
Emergency/crisis accommodation	72
Indigenous hostel	21
Caravan parks	46
Other	93
TOTAL	459

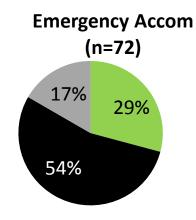
Overall acuity (n=459)

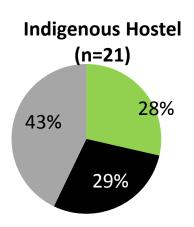
- 150 (33%) require affordable housing with ongoing support
- 213 (46%) require affordable housing with short term support
- 96 (21%) require access to affordable housing

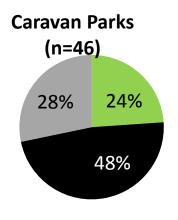
Acuity – Individuals

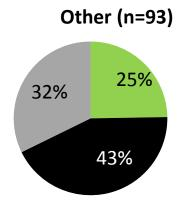












- Affordable housing with ongoing support
- Affordable housing plus short term support
- Affordable housing

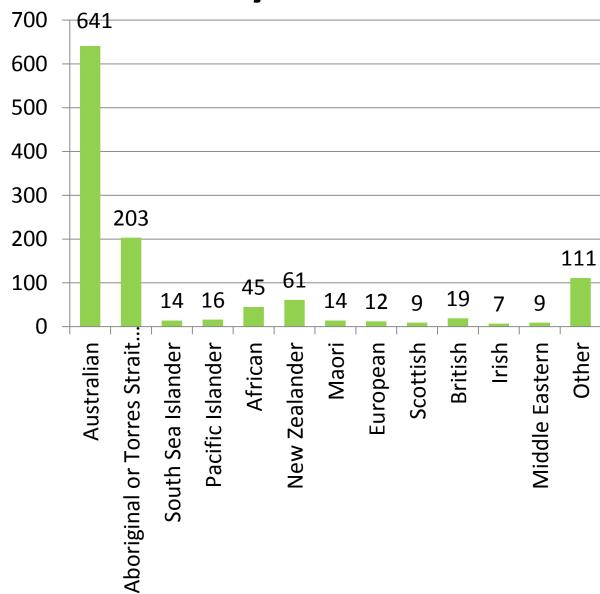
Over 55 years and older overview

- 93 out of 961 (9.7%) of individuals and head of households were over the age of 55 years
- 17 (18.3%) were female and 76 (81.7%) were male
- 16 out of that 93 (17.2%) require permanent support and affordable housing
- 49 out of that 93 (52.7%) require short-term support and affordable housing
- 28 out of that 93 (30.1%) require only affordable housing

Homeless demographic breakdown

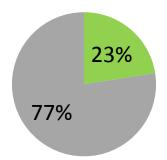
Homeless and at risk	Individuals	Families
Total survey respondents	694	267
Female	225	228
Male	462	38
Gender not stated	4	1
Transgender	3	0

Cultural Identity

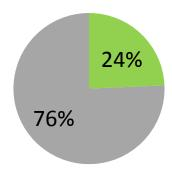


Indigenous

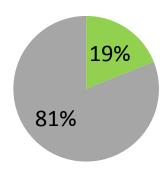
Youth (n=235)



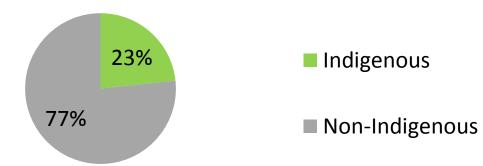
Young Families (n=74)



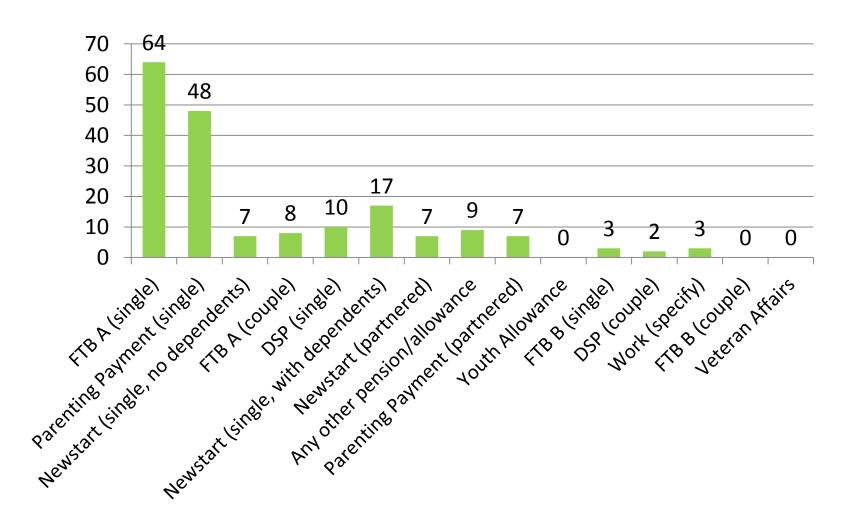
Individuals (n=459)



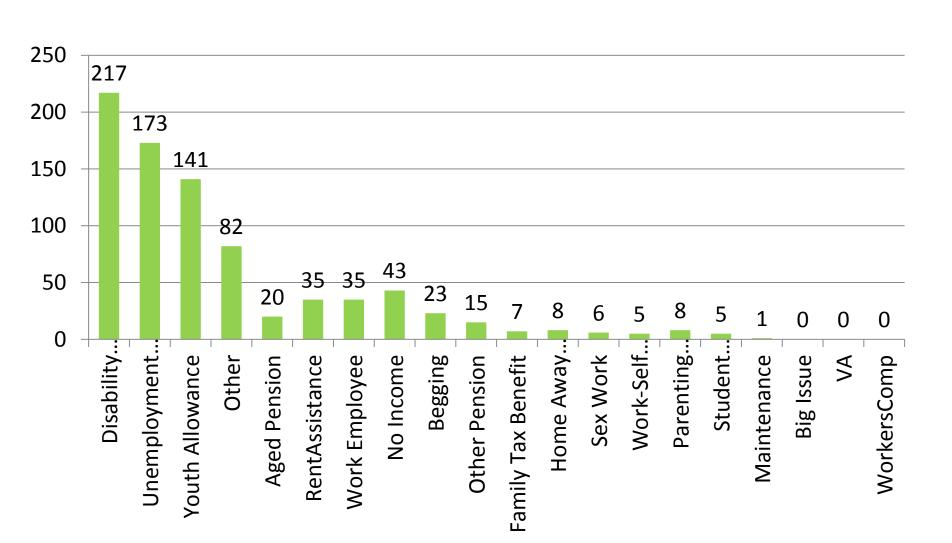
Families (n=193)



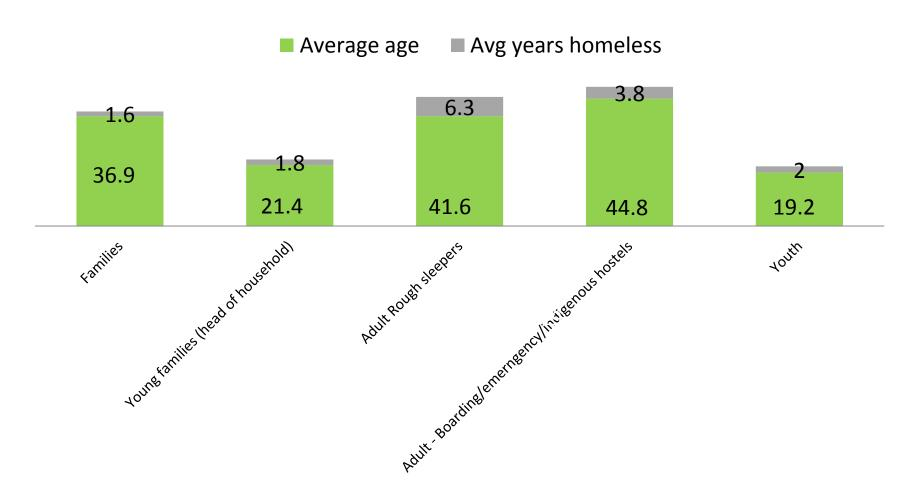
Income - Families



Income - Individuals



Length of time homeless and average age

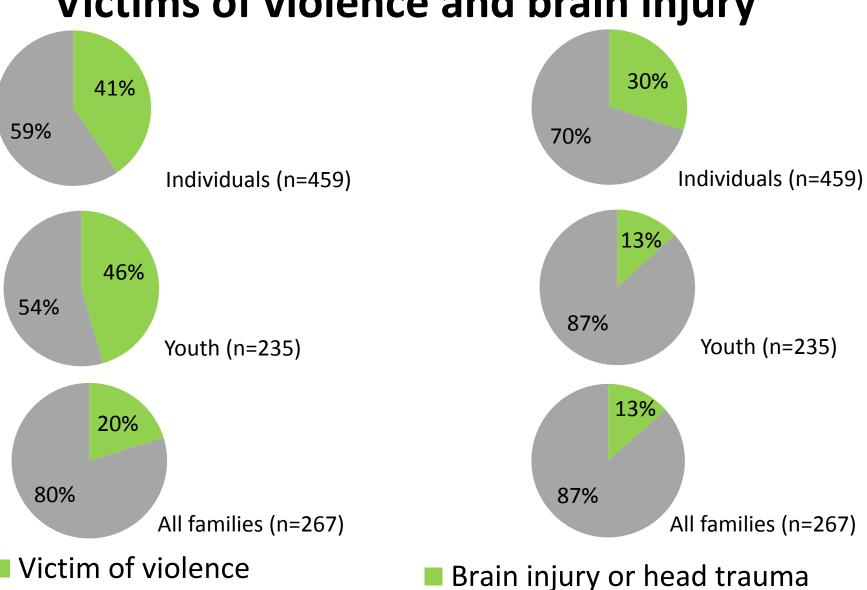


History of child protection

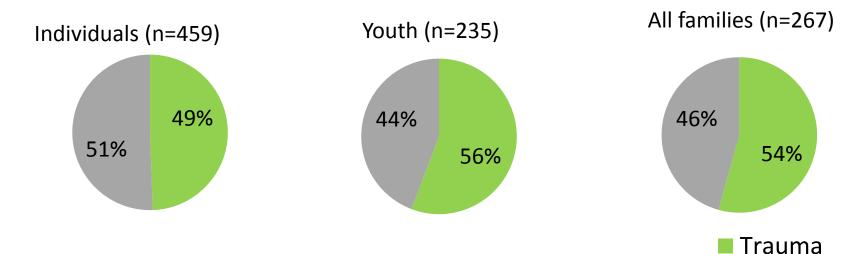


- 240 (25%) of people (n=961) reported history of foster care or institutional care as a child
- 65 (24.3%)families out of 267 families had contact with the child protection system in the past 6 months

Victims of violence and brain injury



Trauma

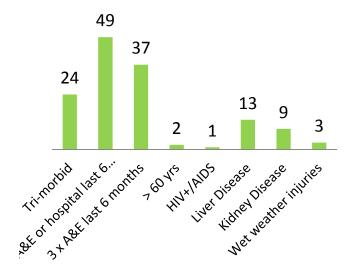


Over half of all survey respondents reported having:

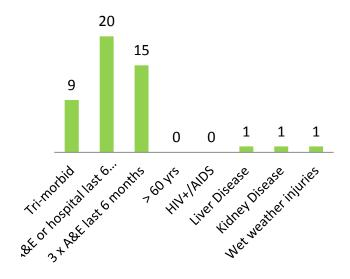
- experienced emotional, physical, psychological, sexual or other type of abuse or trauma;
- for which help was not sought; and/or
- which has caused their homelessness.

Key Health factors – Families

Adult Families (n=193)



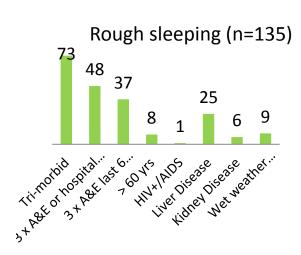
Young Families (n=74)

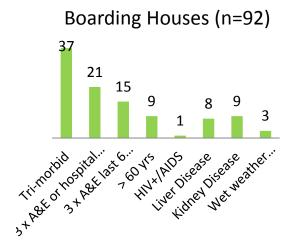


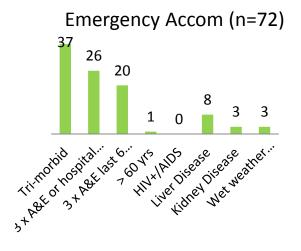
Key Health factors – Families

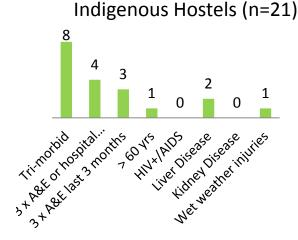
Health factor	Adult Families	Young Families	Total
Total surveyed	193	74	267
Tri-morbid	24	30	92
3 x A&E or hospital last 6 months	49	20	69
3 x A&E last 6 months	37	15	52
> 60 yrs	2	0	2
HIV+/AIDS	1	0	1
Liver Disease	13	1	14
Kidney Disease	9	1	10
Wet weather injuries	3	1	4
Alcohol daily for 30 days	9	3	12
Injection Use	13	2	15

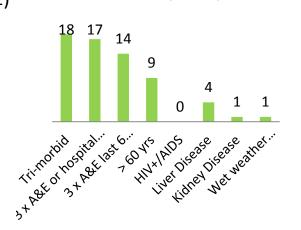
Health factors – Adult individuals



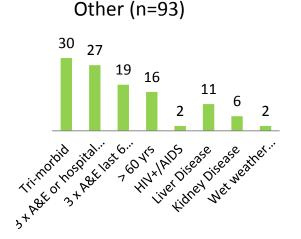








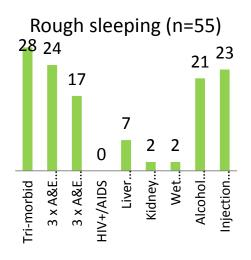
Caravan Parks (n=46)

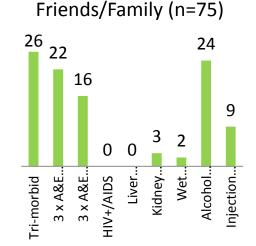


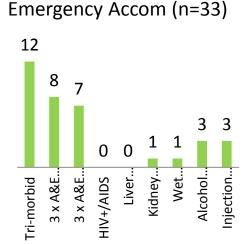
Health factors – Individuals

Health factor	Rough Sleeper s	Boarding Houses	_	Indigenou s Hostels	Caravan Parks	Other	Total
Total surveyed	135	92	72	21	46	93	459
Tri-morbid	73	37	37	8	18	30	203
3 x A&E or hospital last 6 months	48	21	26	4	17	27	143
3 x A&E last 6 months	37	15	20	3	14	19	108
> 60 yrs	8	9	1	1	9	16	44
HIV+/AIDS	1	1	0	0	0	2	4
Liver Disease	25	8	8	2	4	11	58
Kidney Disease	6	9	3	0	1	6	25
Wet weather injuries	9	3	3	1	1	2	19
Alcohol daily for 30 days	59	28	17	3	9	21	137
Injection Use	46	17	18	5	6	16	108

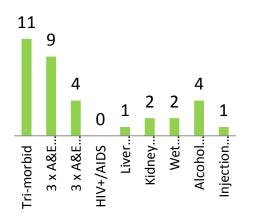
Health factors – Youth



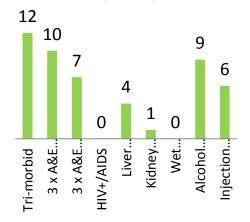




Temporary Accom (n=31)



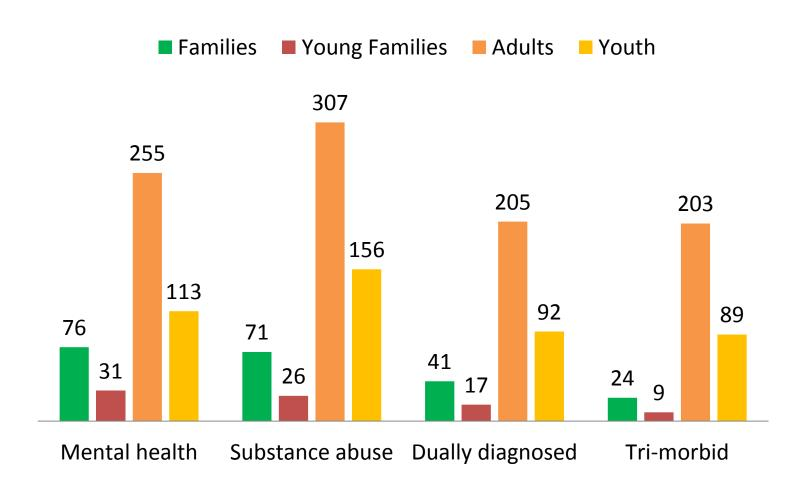
Other (n=41)



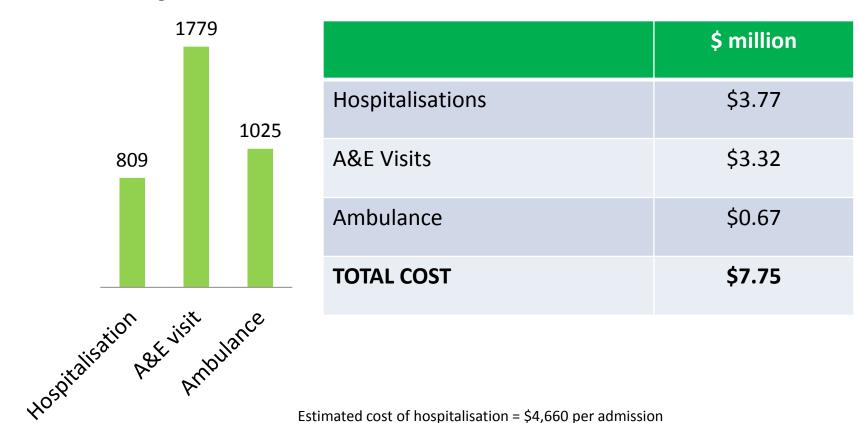
Health factors – Youth

Health factor	Rough Sleepers	Friends/ Family	Emergenc y Accom	Temp Accom	Other	T otal
Total surveyed	55	75	33	31	41	235
Tri-morbid	28	26	12	11	12	89
3 x A&E or hospital last 6 months	24	22	8	9	10	73
3 x A&E last 6 months	17	16	7	4	7	51
HIV+/AIDS	0	0	0	0	0	0
Liver Disease	7	0	0	1	4	12
Kidney Disease	2	3	1	2	1	9
Wet weather injuries	2	2	1	2	0	7
Alcohol daily for 30 days	21	24	3	4	9	61
Injection use	23	9	3	1	6	42

Mental Health and Substance Abuse



Costs to the health system September 2013 – March 2014



Estimated cost of hospitalisation = \$4,660 per admission Estimated cost of A&E = \$1,864 per visit Estimated cost of ambulance transport = \$650 per transport

Sources: Costs for inpatient hospitalisation and A&E visit are derived from the efficient pricing approach introduced with the National Health Reform Act 2011 (Cth), as implemented by the (Queensland) Department of Health (2013) for the 2013-2014 financial year.

Cost for ambulance transport taken from gross actual costs per incident reported in Department of Community Safety 2012/2013 Annual Report.



Stay connected...



facebook.com/500lives500homes

#500lives

www.500lives500homes.org.au

Community donation – www.500lives500homes.org.au/get –involved/support-the-campaign



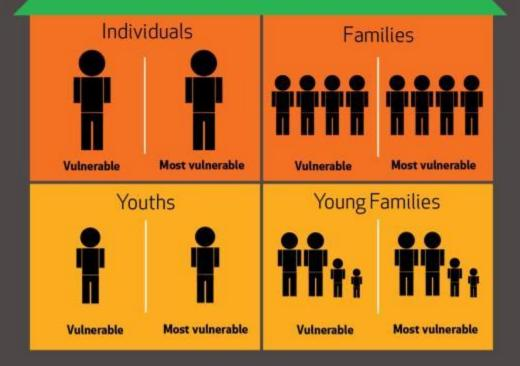


Supported by the Queensland Government's home for good initiative.





What to Report



Vulnerable - need tapered support (3-6 months) to stabilise in housing **Most vulnerable** - need long-term assistance with housing and support



Contact Us

- www.500lives500homes.org.au
- 500lives@micahprojects.org.au
- 07 3029 7000
- www.facebook.com/500lives500homes
- #500lives





What do you need to be safe and well?



Individuals Response 500 Lives 500 Homes 2014

What do you need to be safe and well?



Families Response 500 Lives 500 Homes 2014

Level 3 Supported Accommodation

221 people surveyed in Level 3 Supported Accommodation

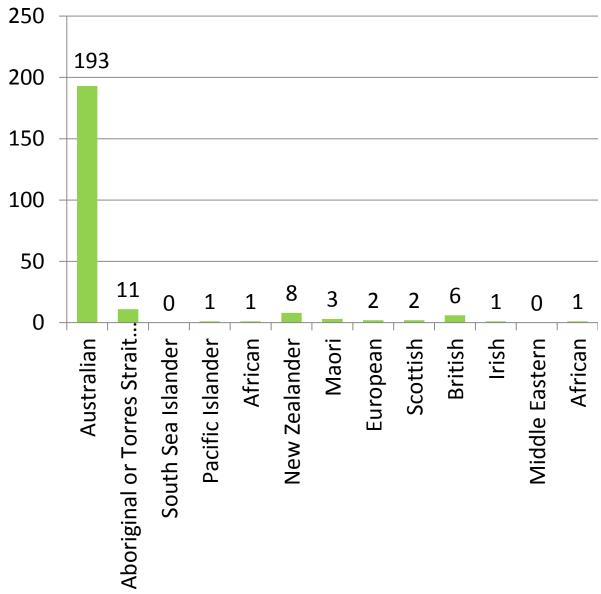
	No of people
Female	81
Male	137
Gender not stated	3
Transgender	0
Total survey respondents	221

Age

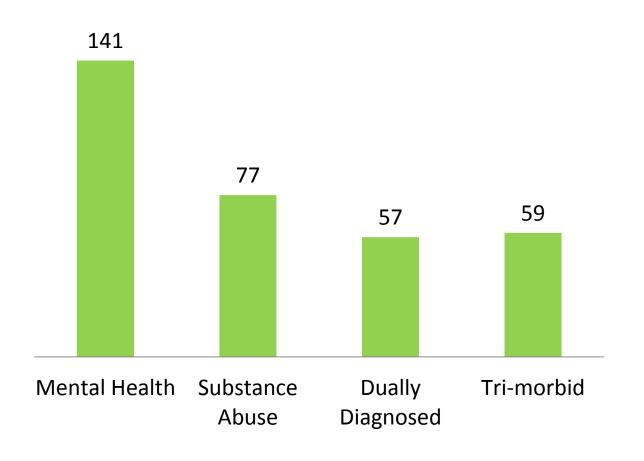
Age bracket	No of people
25 and under	16
26 - 35	7
36 - 45	25
46 - 55	53
56 - 65	67
over 65	47
Age not specified	6
Total	221

- Average age is 53.8 years
- Oldest person is 92 and youngest person is 15

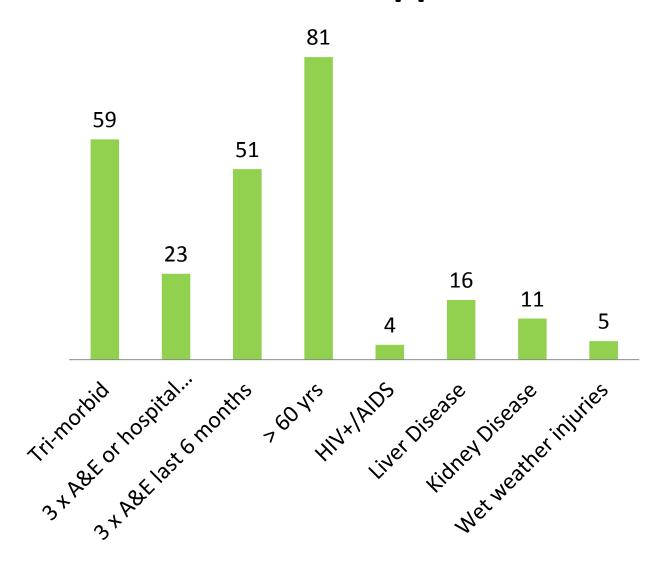
Cultural Identity



Mental Health and Substance Abuse



Health factors – L3 supported accommodation





500 Lives 500 Homes thanks Level 3 Supported Accommodation Providers

- 300 Richmond Road
- Clayfield House
- Coorparoo Supported Lifestyle
- Franklin Court
- Greenmeadow Court
- Herston Lodge
- Montray Villa Hostel

- Murray Lodge
- Pinjarra Lodge
- Victoria Gardens
- Westminister
- Willow House
- Wilston Court













Thank you everyone for your commitment to 500 Lives 500 Homes

We are proud of our achievements!



